Industrial production – Monthly fall on a more challenging base and with diverging trends

- Industrial production (February): 2.5% y/y nsa; Banorte: 3.8%; consensus: 4.2% (range: 2.8% to 7.3%); previous: 4.3%
- Sequentially, industry fell 1.0% m/m, dragged by mining at -6.6% (after notable gains in January) and construction at -1.5%. However, and likely benefiting from better epidemiological conditions, manufacturing rose 0.6%
- We consider that the performance of manufacturing was underpinned by strong demand in the US, along other favorable trends worldwide. On the other hand, construction is still affected by pressures on input costs, while the fall in mining was caused by the normalization in 'related services'
- We believe the sector will likely post a sequential increase in 1Q22. However, risks seem to be increasing, both from continuing price pressures along further disruptions as COVID-19 in China have triggered new lockdowns

Industry remains positive in annual terms in February. The indicator reached 2.5% y/y (see <u>Chart 1</u>), below both consensus (4.2%) and our estimate (3.8%). Using seasonally adjusted figures, growth was also 2.5% y/y As such, this figure was lower than INEGI's <u>Timely Indicator of Economic Activity</u>, at 3.5%. Back to original figures, the acceleration of manufacturing to 6.9% was mostly aided by a base effect, albeit also driven by recent gains. On the other hand, mining fell 2.9%, with some volatile trends inside. Lastly, construction contracted 4.3%, still lagging in the recovery. For further details, please refer to Table 1.

Challenging base in sequential terms, with diverging trends inside. Industry declined 1.0% m/m, (Chart 3). Although most of the result can be attributed to an arithmetic effect, we do note larger differences across sectors, impacted by conditions surrounding the pandemic –and the resulting recovery– along other notable factors, including inflationary pressures. In this sense, epidemiological conditions improved through the month, resulting in lower absenteeism in some sectors and a recovery in employment as a whole. However, price pressures continued, both within CPI and PPI, accelerating in annual terms once again and possibly dampening further progress. Considering this, while some sectors seem to be showing more resiliency, others are quite behind in terms of the recovery. With this, activity stands 1.5% below February 2020, (month used as a prepandemic reference) Also, it is 5.5% lower that the historical high in September 2015 (Chart 4).

By sectors, and explaining most of the decline, mining fell 6.6%. As expected, 'related services' backtracked 43.8% after a 29.1% expansion in January —coupled with other notable gains in the previous three months—. In the remaining categories, the oil sector rose 0.5% (better than suggested by early data from CNH and Pemex) and with non-oil at +2.0%, likely supported by the upward trend across several commodities.

April 11, 2022

www.banorte.com @analisis_fundam

Juan Carlos Alderete, CFA
Executive Director of Economic Research
and Financial Markets Strategy
juan.alderete.macal@banorte.com

Francisco Flores

Director of Economic Research, Mexico francisco.flores.serrano@banorte.com

Yazmín Pérez

Senior Economist, Mexico yazmin.perez.enriquez@banorte.com

Winners of the award for best economic forecasters for Mexico in 2021, granted by *Refinitiv*



Document for distribution among the general public



Construction fell 1.5%, adding a second month to the downside. While there has been a negative base for 'specialized works', falling 2.6% in the month, performance still largely depends on edification. As such this sector backtracked 0.9%, stringing 6 months of declines and with an accumulated performance of -6.3% in this period. In our view, most of this comes as a result of higher input costs, albeit not ruling out other domestic factors. Lastly, civil engineering fell 4.4%, contrary to our expectation of some support given an acceleration in key government projects.

Meanwhile, manufacturing rose 0.6%, broadly consistent with signs from exports and other soft indicators, such as IMEF's manufacturing PMI. This suggests that a large amount of boost might still be coming from abroad, especially in the US. Inside, 14 out of 21 sectors were higher, better than in the previous month (only 7) as seen in Table 2. To the upside, we highlight increases in metallic goods (+4.9%), beverages and tobacco (+3.7%) and computer and electronic equipment (+2.8%). The latter, seems to be somewhat consistent with some signs of relief across several supply chains. On the other hand, we saw relevant declines in transportation equipment (-3.7%) and textile inputs (-2.6%). Regarding the former, this contrasted with signs from the trade balance and AMIA figures of higher output, still impacted by the lack of semiconductors.

Likely sequential expansion in 1Q22, but with notable risks ahead. Today's figures suggest that while some sectors extended their trend of recovery –mainly manufacturing—, others at best remain stable or are even declining. Despite of the latter, we believe that the sector might post a sequential expansion in 1Q22, considering some timely figures (see sections ahead). However, risks in the medium-term seem to be growing across multiple fronts, possibly dampening some of the strength stemming from the global recovery in the second quarter of the year. Some of these include: (1) Higher prices and lack of some raw materials as a result of the war in Ukraine; (2) new COVID-19 outbreaks in China, impacting industrial centers (*e.g.* Shenzhen and Shanghai); and (3) a reduction in fiscal and monetary stimulus, among others.

Regarding manufacturing, figures for March suggest additional dynamism. In particular, IMEF's manufacturing PMI rose to 52.3pts, with gains in four out of the five subsectors. Meanwhile, S&P Global's PMI report suggests that issues surrounding supply chains continue, while cost pressures seem to be exacerbating. This in turn, may signal that challenges could probably arise as soon as the following months. Signals from abroad are still positive, albeit mixed in terms of the speed. While S&P Global's PMI accelerated to 58.8pts, the ISM moderated to 57.1pts. Despite of the differences, this continues to suggest that the sector remains strong, and should continue having a positive effect in our country. On other domestic data, auto production seems to have accelerated, coming in at 306.0 thousand units -breaking 300k for the first time in a year-. Despite of these signs, in our view, the main risk short-term for the sector is a further deterioration in supply chains, both due to the lack of raw materials as well as an increase in their price. This would be consistent with points (1) and (2) in the previous paragraph. On more structural drivers, we believe the upcoming resolution on the auto sector within USMCA might keep weighing on dynamism, while the reduction in stimulus both here and in the US will likely dampen activity.



In construction, our focus remains on prices, with PPI figures for March pushing higher, reaching 14.1% y/y. This already reflects some of the adjustments as a result of the war in Ukraine and sanctions to Russia, but with the possibility of further increases still quite tangible. As such, this will remain as the main drag for the sector, but in our view, especially for edification. Despite of the print within today's reports, we believe that civil engineering might maintain a favorable trend considering the opening of the Felipe Ángeles Airport in late March, along a push in other fronts ahead of the electoral period (both due to the recall election in April and gubernatorial races later in June).

Lastly, mining might remain rather stable, even despite signals from prices. Adjustments could continue in 'services related', which might induce additional declines. However, the non-oil sector could outperform further as some supply voids left by the conflict could be filled, aided further by the increase in commodities. In oil, we await additional information to see if the rise in international references, which will likely result in a larger windfall for Pemex, translates into additional CAPEX.



Table 1: Industrial production % y/y nsa, % y/y sa

			sa			
	Feb-22	Feb-21	Jan-Feb'22	Jan-Feb'21	Feb-22	Feb-21
Industrial Production	2.5	-5.2	3.4	-5.6	2.5	-3.9
Mining	-2.9	-2.5	4.2	-3.2	-2.9	0.7
Oil and gas	-1.3	-2.7	-0.2	-2.8	-1.4	-0.1
Non-oil mining	2.3	1.0	1.0	1.9	2.0	4.0
Services related to mining	-22.4	-7.6	31.5	-11.8	-21.2	-6.2
Utilities	3.9	-8.1	2.7	-5.4	4.2	-8.0
Electricity	3.8	-10.3	2.5	-6.7	4.0	-10.1
Water and gas distribution	4.4	-0.8	3.4	-1.0	4.4	-0.8
Construction	-4.3	-5.5	-1.9	-8.4	-4.0	-5.9
Edification	-6.5	-6.0	-4.8	-9.4	-6.4	-6.6
Civil engineering	0.1	-10.4	4.9	-11.8	1.1	-9.9
Specialized works for construction	3.2	1.2	6.2	-0.1	3.8	1.3
Manufacturing	6.9	-5.7	5.3	-5.3	6.9	-4.4
Food industry	4.0	-3.0	3.2	-3.0	4.0	-1.3
Beverages and tobacco	12.5	-2.4	9.0	-0.6	12.5	1.5
Textiles - Raw materials	12.5	-7.6	15.0	-6.9	13.0	-8.4
Textiles - Finished products ex clothing	-2.2	-1.8	-3.3	-3.4	-2.7	1.5
Textiles - Clothing	19.8	-27.0	20.4	-27.6	20.4	-27.1
Leather and substitutes	2.4	-18.7	3.8	-18.5	2.5	-18.9
Woodworking	-0.5	-1.8	4.3	-8.5	-0.4	1.5
Paper	9.8	-4.4	7.7	-3.5	10.0	-1.0
Printing and related products	17.3	2.0	17.0	-6.6	16.8	0.3
Oil- and carbon-related products	19.9	31.7	17.6	20.5	20.1	31.7
Chemicals	8.8	-7.9	5.3	-4.9	8.9	-5.6
Plastics and rubber	8.9	4.7	9.2	4.0	9.0	3.6
Non-metallic mineral goods production	5.4	-1.9	4.3	-1.2	5.3	-2.0
Basic metal industries	3.2	0.4	3.8	-1.9	3.3	0.5
Metal-based goods production	4.2	3.1	1.5	1.9	4.0	6.2
Machinery and equipment	1.6	-6.0	-0.5	-5.1	2.0	-7.0
Computer, communications, electronic, and other hardware	11.1	-0.7	9.2	-4.3	9.8	-0.3
Electric hardware	4.0	9.6	4.3	9.5	4.2	13.6
Transportation equipment	7.4	-18.3	4.1	-14.9	7.5	-19.4
Furniture, mattresses, and blinds	11.9	6.5	7.3	-0.8	10.8	3.5
Other manufacturing industries	5.7	-2.0	6.6	-3.6	5.6	0.5

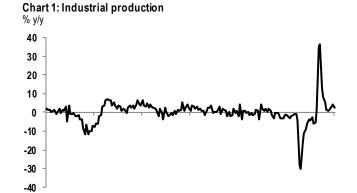
Source: INEGI

Feb-07

Source: INEGI

Aug-09

Feb-12



Aug-14

Feb-17

Aug-19

Feb-22

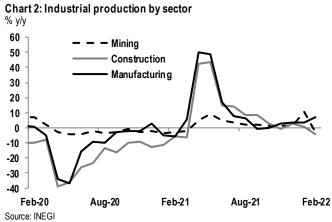




Table 2: Industrial production % m/m sa; % 3m/3m sa

	% m/m		% 3m/3m		
	Feb-22	Jan-22	Dec-21	Dec'21-Feb'22	Oct-Dec'21
Industrial Production	-1.0	1.3	1.3	2.1	1.5
Mining	-6.6	6.4	-0.1	2.1	2.6
Oil and gas	0.5	1.3	-0.5	0.7	1.0
Non-oil mining	2.0	0.1	0.0	0.6	0.3
Services related to mining	-43.8	29.1	5.3	7.3	14.3
Utilities	-0.5	0.1	2.4	2.2	1.2
Electricity	-0.9	-0.1	3.0	2.4	1.2
Water and gas distribution	2.1	0.6	0.2	1.5	0.6
Construction	-1.5	-0.3	0.8	-1.0	-2.0
Edification	-0.7	-0.6	-0.2	-1.6	-2.7
Civil engineering	-4.4	0.2	-4.0	-6.6	-3.8
Specialized works for construction	-2.6	-3.0	9.3	3.3	1.2
Manufacturing	0.6	0.3	2.0	3.2	2.3
Food industry	0.9	-0.2	-0.1	0.0	-0.3
Beverages and tobacco	3.7	3.6	-1.9	1.9	0.5
Textiles - Raw materials	-2.6	0.9	0.4	2.2	3.8
Textiles - Finished products ex clothing	2.5	-8.1	8.4	5.8	5.1
Textiles - Clothing	0.4	-8.5	12.5	9.5	9.7
Leather and substitutes	-4.9	5.1	2.8	6.8	4.0
Woodworking	-0.3	-8.2	5.6	-2.4	-3.3
Paper	1.3	-0.9	-0.1	0.2	0.3
Printing and related products	3.6	-1.8	2.8	5.5	7.7
Oil- and carbon-related products	1.7	4.8	-2.3	2.3	5.5
Chemicals	0.9	-3.3	5.9	2.7	1.3
Plastics and rubber	-0.4	2.4	1.2	3.8	2.5
Non-metallic mineral goods production	0.4	-0.6	0.6	1.2	1.9
Basic metal industries	-1.1	-0.1	1.0	0.6	0.9
Metal-based goods production	4.9	-4.7	1.2	-0.3	-1.3
Machinery and equipment	1.9	-7.4	4.1	-1.0	-0.7
Computer, communications, electronic, and other hardware	2.8	4.7	-1.2	5.6	3.3
Electric hardware	0.3	2.8	1.6	2.1	-0.8
Transportation equipment	-3.7	-0.6	10.1	11.5	9.0
Furniture, mattresses and blinds	9.8	-13.3	7.7	-0.6	-0.9
Other manufacturing industries	0.0	-1.1	0.6	1.6	2.4

Source: INEGI

Source: INEGI



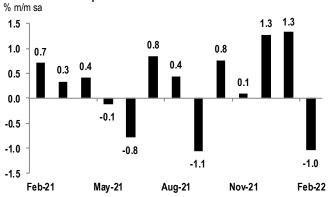
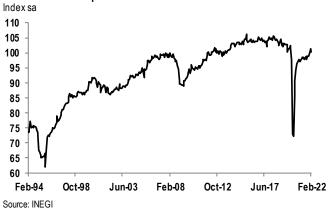


Chart 4: Industrial production





Analyst Certification

We, Alejandro Padilla Santana, Juan Carlos Alderete Macal, Alejandro Cervantes Llamas, Manuel Jiménez Zaldívar, Marissa Garza Ostos, Katia Celina Goya Ostos, Francisco José Flores Serrano, José Luis García Casales, Víctor Hugo Cortes Castro, José Itzamna Espitia Hernández, Carlos Hernández García, David Alejandro Arenas Sánchez, Leslie Thalía Orozco Vélez, Hugo Armando Gómez Solís, Yazmín Selene Pérez Enríquez, Miguel Alejandro Calvo Domínguez, Daniela Olea Suárez, Gerardo Daniel Valle Trujillo, Lu is Leopoldo López Salinas, Isaías Rodríguez Sobrino, Paola Soto Leal and Daniel Sebastián Sosa Aguilar certify that the points of view expressed in this document are a faithful reflection of our personal opinion on the company (s) or firm (s) within this report, along with its affiliates and/or securities issued. Moreover, we also state that we have not received, nor receive, or will receive compensation other than that of Grupo Financiero Banorte S.A.B. of C.V for the provision of our services.

Relevant statements.

In accordance with current laws and internal procedures manuals, analysts are allowed to hold long or short positions in shares or securities issued by companies that are listed on the Mexican Stock Exchange and may be the subject of this report; nonetheless, equity analysts have to adhere to certain rules that regulate their participation in the market in order to prevent, among other things, the use of private information for their benefit and to avoid conflicts of interest. Analysts shall refrain from investing and holding transactions with securities or derivative instruments directly or through an intermediary person, with Securities subject to research reports, from 30 calendar days prior to the issuance date of the report in question, and up to 10 calendar days after its distribution date.

Compensation of Analysts.

Analysts' compensation is based on activities and services that are aimed at benefiting the investment clients of Casa de Bolsa Banorte and its subsidiaries. Such compensation is determined based on the general profitability of the Brokerage House and the Financial Group and on the individual performance of each analyst. However, investors should note that analysts do not receive direct payment or compensation for any specific transaction in investment banking or in other business areas.

Last-twelve-month activities of the business areas.

Grupo Financiero Banorte S.A.B. de C.V., through its business areas, provides services that include, among others, those corresponding to investment banking and corporate banking, to a large number of companies in Mexico and abroad. It may have provided, is providing or, in the future, will provide a service such as those mentioned to the companies or firms that are the subject of this report. Casa de Bolsa Banorte or its affiliates receive compensation from such corporations in consideration of the aforementioned services.

Over the course of the last twelve months, Grupo Financiero Banorte S.A.B. C.V., has not obtained compensation for services rendered by the investment bank or by any of its other business areas of the following companies or their subsidiaries, some of which could be analyzed within this report.

Activities of the business areas during the next three months.

Casa de Bolsa Banorte, Grupo Financiero Banorte or its subsidiaries expect to receive or intend to obtain revenue from the services provided by investment banking or any other of its business areas, by issuers or their subsidiaries, some of which could be analyzed in this report.

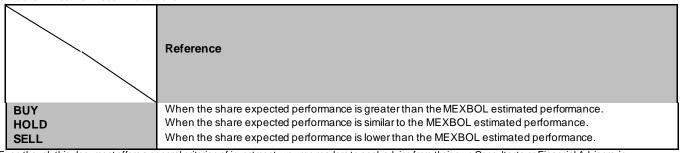
Securities holdings and other disclosures.

As of the end of last quarter, Grupo Financiero Banorte S.A.B. of C.V. has not held investments, directly or indirectly, in securities or derivative financial instruments, whose underlying securities are the subject of recommendations, representing 1% or more of its investment portfolio of outstanding securities or 1 % of the issuance or underlying of the securities issued.

None of the members of the Board of Grupo Financiero Banorte and Casa de Bolsa Banorte, along general managers and executives of an immediately below level, have any charges in the issuers that may be analyzed in this document.

The Analysts of Grupo Financiero Banorte S.A.B. of C.V. do not maintain direct investments or through an intermediary person, in the securities or derivative instruments object of this analysis report.

Guide for investment recommendations.



Even though this document offers a general criterion of investment, we urge readers to seek advice from their own Consultants or Financial Advisors, in order to consider whether any of the values mentioned in this report are in line with their investment goals, risk and financial position.

Determination of Target Prices

For the calculation of estimated target prices for securities, analysts use a combination of methodologies generally accepted among financial analysts, including, but not limited to, multiples analysis, discounted cash flows, sum-of-the-parts or any other method that could be applicable in each specific case according to the current regulation. No guarantee can be given that the target prices calculated for the securities will be a chieved by the analysts of Grupo Financiero Banorte S.A.B. C.V, since this depends on a large number of various endogenous and exogenous factors that affect the performance of the issuing company, the environment in which it performs, along with the influence of trends of the stock market, in which it is listed. Moreover, the investor must consider that the price of the securities or instruments can fluctuate against their interest and cause the partial and even total loss of the invested capital.

The information contained hereby has been obtained from sources that we consider to be reliable, but we make no representation as to its accuracy or completeness. The information, estimations and recommendations included in this document are valid as of the issue date but are subject to modifications and changes without prior notice; Grupo Financiero Banorte S.A.B. of C.V. does not commit to communicate the changes and also to keep the content of this document updated. Grupo Financiero Banorte S.A.B. of C.V. takes no responsibility for any loss arising from the use of this report or its content. This document may not be photocopied, quoted, disclosed, used, or reproduced in whole or in part without prior written authorization from Grupo Financiero Banorte S.A.B. of C.V.



GRUPO FINANCIERO BANORTE S.A.B. de C.V.

Alejandro Padila Santana	Chief Economist and Head of Research	alejandro.padilla@banorte.com	(55) 1103 - 4043
Raquel Vázquez Godinez	Assistant	raquel.vazquez@banorte.com	(55) 1670 - 2967
ltzel Martínez Rojas	Analyst	itzel.martinez.rojas@banorte.com	(55) 1670 - 2251
Lourdes Calvo Femández	Analyst (Edition)	lourdes.calvo@banorte.com	(55) 1103 - 4000 x 261
Economic Research			
Juan Carlos Alderete Macal, CFA	Executive Director of Economic Research and Financial Markets Strategy	juan.alderete.macal@banorte.com	(55) 1103 - 4046
Francisco José Flores Serrano	Director of Economic Research, Mexico	francisco.flores.serrano@banorte.com	(55) 1670 - 2957
Katia Celina Goya Ostos	Director of Economic Research, Global	katia.goya@banorte.com	(55) 1670 - 1821
Yazmín Selene Pérez Enríquez	Senior Economist, Mexico	yazmin.perez.enriquez@banorte.com	(55) 5268 - 1694
Luis Leopoldo López Salinas	Manager Global Economist	luis.lopez.salinas@banorte.com	(55) 1103 - 4000 x 270
Market Strategy			
Manuel Jiménez Zaldívar	Director of Market Strategy	manuel.jimenez@banorte.com	(55) 5268 - 1671
Fixed income and FX Strategy	Out of Olympia Et al language of EV	Indiana and Observations	(55) 5000 4000
Leslie Thalía Orozco Vélez	Senior Strategist, Fixed Income and FX	leslie.orozco.velez@banorte.com	(55) 5268 - 1698
lsaías Rodríguez Sobrino	Strategist, Fixed Income, FX and Commodities	isaias.rodriguez.sobrino@banorte.com	(55) 1670 - 2144
Equity Strategy	Director of Family Objects		(55) 4670 4740
Marissa Garza Ostos	Director of Equity Strategy	marissa.garza@banorte.com	(55) 1670 - 1719
José Itzamna Espitia Hernández Carlos Hernández García	Senior Strategist, Equity Senior Strategist, Equity	jose.espitia@banorte.com	(55) 1670 - 2249 (55) 1670 - 2250
David Alejandro Arenas Sánchez	Senior Strategist, Equity Senior Strategist, Equity	carlos.hernandez.garcia@banorte.com david.arenas.sanchez@banorte.com	(55) 1103 - 4000 x 275
Víctor Hugo Cortes Castro	Senior Strategist, Lecthrical	victorh.cortes@banorte.com	(55) 1670 - 1800
Paola Soto Leal	Analyst	paola.soto.leal@banorte.com	(55) 1103 - 4000 x 174
Corporate Debt	·	•	. ,
Hugo Armando Gómez Solís	Senior Analyst, Corporate Debt	hugoa.gomez@banorte.com	(55) 1670 - 2247
Gerardo Daniel Valle Trujilo	Analyst, Corporate Debt	gerardo.valle.trujillo@banorte.com	(55) 1670 - 2248
Quantitative Analysis			
Alejandro Cervantes Llamas	Executive Director of Quantitative Analysis	alejandro.cervantes@banorte.com	(55) 1670 - 2972
José Luis García Casales	Director of Quantitative Analysis	jose.garcia.casales@banorte.com	(55) 8510 - 4608
Daniela Olea Suárez	Senior Analyst, Quantitative Analysis	daniela.olea.suarez@banorte.com	55) 1103 - 4000
Miguel Alejandro Calvo Domínguez	Senior Analyst, Quantitative Analysis	miguel.calvo@banorte.com	(55) 1670 - 2220
Daniel Sebastián Sosa Aguilar	Analyst, Quantitative Analysis	daniel.sosa@banorte.com	(55) 1103 - 4000
Wholesole Deuking			
Armando Rodal Espinosa	Head of Wholesale Banking	armando.rodal@banorte.com	(55) 1670 - 1889
Armando Rodal Espinosa Alejandro Aguilar Ceballos	Head of Asset Management	alejandro.aguilar.ceballos@banorte.com	(55) 5004 - 1282
Armando Rodal Espinosa Alejandro Aguilar Ceballos Alejandro Eric Faesi Puente	Head of Asset Management Head of Global Markets and Institutional Sales	alejandro.aguilar.ceballos@banorte.com alejandro.faesi@banorte.com	(55) 5004 - 1282 (55) 5268 - 1640
Armando Rodal Espinosa Alejandro Aguilar Ceballos Alejandro Eric Faesi Puente Alejandro Frigolet Vázquez Vela	Head of Asset Management Head of Global Markets and Institutional Sales Head of Sólida Banorte	alejandro.aguilar.ceballos@banorte.com alejandro.faesi@banorte.com alejandro.frigolet.vazquezvela@banorte.com	(55) 5004 - 1282 (55) 5268 - 1640 (55) 5268 - 1656
Armando Rodal Espinosa Alejandro Aguilar Ceballos Alejandro Eric Faesi Puente Alejandro Frigolet Vázquez Vela	Head of Asset Management Head of Global Markets and Institutional Sales	alejandro.aguilar.ceballos@banorte.com alejandro.faesi@banorte.com	(55) 5004 - 1282 (55) 5268 - 1640
Armando Rodal Espinosa Alejandro Aguilar Ceballos Alejandro Eric Faesi Puente Alejandro Frigolet Vázquez Vela Arturo Monroy Ballesteros	Head of Asset Management Head of Global Markets and Institutional Sales Head of Sólida Banorte Head of Investment Banking and Structured Finance Head of Treasury Services	alejandro.aguilar.ceballos@banorte.com alejandro.faesi@banorte.com alejandro.frigolet.vazquezvela@banorte.com	(55) 5004 - 1282 (55) 5268 - 1640 (55) 5268 - 1656
Armando Rodal Espinosa Alejandro Aguilar Ceballos Alejandro Eric Faesi Puente Alejandro Frigolet Vázquez Vela Arturo Monroy Ballesteros Carlos Alberto Arciniega Navarro	Head of Asset Management Head of Global Markets and Institutional Sales Head of Sólida Banorte Head of Investment Banking and Structured Finance	alejandro.aguilar.ceballos@banorte.com alejandro.faesi@banorte.com alejandro.frigolet.vazquezvela@banorte.com arturo.monroy.ballesteros@banorte.com	(55) 5004 - 1282 (55) 5268 - 1640 (55) 5268 - 1656 (55) 5004 - 5140
Armando Rodal Espinosa Alejandro Aguilar Ceballos Alejandro Eric Faesi Puente Alejandro Frigolet Vázquez Vela Arturo Monroy Ballesteros Carlos Alberto Arciniega Navarro Gerardo Zamora Nanez	Head of Asset Management Head of Global Markets and Institutional Sales Head of Sólida Banorte Head of Investment Banking and Structured Finance Head of Treasury Services	alejandro.aguilar.ceballos@banorte.com alejandro.faesi@banorte.com alejandro.frigolet.vazquezvela@banorte.com arturo.monroy.ballesteros@banorte.com carlos.arciniega@banorte.com	(55) 5004 - 1282 (55) 5268 - 1640 (55) 5268 - 1656 (55) 5004 - 5140 (81) 1103 - 4091
Armando Rodal Espinosa Alejandro Aguilar Ceballos Alejandro Eric Faesi Puente Alejandro Frigolet Vázquez Vela Arturo Monroy Ballesteros Carlos Alberto Arciniega Navarro Gerardo Zamora Nanez Jorge de la Vega Grajales	Head of Asset Management Head of Global Markets and Institutional Sales Head of Sólida Banorte Head of Investment Banking and Structured Finance Head of Treasury Services Head of Transactional Banking, Leasing and Factoring	alejandro.aguilar.ceballos@banorte.com alejandro.faesi@banorte.com alejandro.frigolet.vazquezvela@banorte.com arturo.monroy.ballesteros@banorte.com carlos.arciniega@banorte.com gerardo.zamora@banorte.com	(55) 5004 - 1282 (55) 5268 - 1640 (55) 5268 - 1656 (55) 5004 - 5140 (81) 1103 - 4091 (81) 8173 - 9127
Armando Rodal Espinosa Alejandro Aguilar Ceballos Alejandro Eric Faesi Puente Alejandro Frigolet Vázquez Vela Arturo Monroy Ballesteros Carlos Alberto Arciniega Navarro Gerardo Zamora Nanez Jorge de la Vega Grajales Luis Pietrini Sheridan	Head of Asset Management Head of Global Markets and Institutional Sales Head of Sólida Banorte Head of Investment Banking and Structured Finance Head of Treasury Services Head of Transactional Banking, Leasing and Factoring Head of Government Banking	alejandro.aguilar.ceballos@banorte.com alejandro.faesi@banorte.com alejandro.frigolet.vazquezvela@banorte.com arturo.monroy.ballesteros@banorte.com carlos.arciniega@banorte.com gerardo.zamora@banorte.com jorge.delavega@banorte.com	(55) 5004 - 1282 (55) 5268 - 1640 (55) 5268 - 1656 (55) 5004 - 5140 (81) 1103 - 4091 (81) 8173 - 9127 (55) 5004 - 5121
Armando Rodal Espinosa Alejandro Aguilar Ceballos Alejandro Eric Faesi Puente Alejandro Frigolet Vázquez Vela Arturo Monroy Ballesteros Carlos Alberto Arciniega Navarro Gerardo Zamora Nanez Jorge de la Vega Grajales Luis Pietrini Sheridan Lizza Velarde Torres	Head of Asset Management Head of Global Markets and Institutional Sales Head of Sólida Banorte Head of Investment Banking and Structured Finance Head of Treasury Services Head of Transactional Banking, Leasing and Factoring Head of Government Banking Head of Private Banking	alejandro.aguilar.ceballos@banorte.com alejandro.faesi@banorte.com alejandro.frigolet.vazquezvela@banorte.com arturo.monroy.ballesteros@banorte.com carlos.arciniega@banorte.com gerardo.zamora@banorte.com jorge.delavega@banorte.com luis.pietrini@banorte.com	(55) 5004 - 1282 (55) 5268 - 1640 (55) 5268 - 1656 (55) 5004 - 5140 (81) 1103 - 4091 (81) 8173 - 9127 (55) 5004 - 5121 (55) 5249 - 6423
Armando Rodal Espinosa Alejandro Aguilar Ceballos Alejandro Eric Faesi Puente Alejandro Frigolet Vázquez Vela Arturo Monroy Ballesteros Carlos Alberto Arciniega Navarro Gerardo Zamora Nanez Jorge de la Vega Grajales Luis Pietrini Sheridan Lizza Velarde Torres Osvaldo Brondo Menchaca	Head of Asset Management Head of Global Markets and Institutional Sales Head of Sólida Banorte Head of Investment Banking and Structured Finance Head of Treasury Services Head of Transactional Banking, Leasing and Factoring Head of Government Banking Head of Private Banking Executive Director of Wholesale Banking	alejandro.aguilar.ceballos@banorte.com alejandro.faesi@banorte.com alejandro.frigolet.vazquezvela@banorte.com arturo.monroy.ballesteros@banorte.com carlos.arciniega@banorte.com gerardo.zamora@banorte.com jorge.delavega@banorte.com luis.pietrini@banorte.com lizza.velarde@banorte.com	(55) 5004 - 1282 (55) 5268 - 1640 (55) 5268 - 1656 (55) 5004 - 5140 (81) 1103 - 4091 (81) 8173 - 9127 (55) 5004 - 5121 (55) 5249 - 6423 (55) 4433 - 4676
Wholesale Banking Armando Rodal Espinosa Alejandro Aguiar Ceballos Alejandro Eric Faesi Puente Alejandro Frigolet Vázquez Vela Arturo Monroy Ballesteros Carlos Alberto Arciniega Navarro Gerardo Zamora Nanez Jorge de la Vega Grajales Luis Pietrini Sheridan Lizza Velarde Torres Osvaldo Brondo Menchaca Raúl Alejandro Arauzo Romero René Gerardo Pimentel Ibarrola	Head of Asset Management Head of Global Markets and Institutional Sales Head of Sólida Banorte Head of Investment Banking and Structured Finance Head of Treasury Services Head of Transactional Banking, Leasing and Factoring Head of Government Banking Head of Private Banking Executive Director of Wholesale Banking Head of Specialized Banking Services	alejandro.aguilar.ceballos@banorte.com alejandro.faesi@banorte.com alejandro.frigolet.vazquezvela@banorte.com arturo.monroy.ballesteros@banorte.com carlos.arciniega@banorte.com gerardo.zamora@banorte.com jorge.delavega@banorte.com luis.pietrini@banorte.com lizza.velarde@banorte.com osvaldo.brondo@banorte.com	(55) 5004 - 1282 (55) 5268 - 1640 (55) 5268 - 1656 (55) 5004 - 5140 (81) 1103 - 4091 (81) 8173 - 9127 (55) 5004 - 5121 (55) 5249 - 6423 (55) 4433 - 4676 (55) 5004 - 1423
Armando Rodal Espinosa Alejandro Aguilar Ceballos Alejandro Eric Faesi Puente Alejandro Frigolet Vázquez Vela Arturo Monroy Ballesteros Carlos Alberto Arciniega Navarro Gerardo Zamora Nanez Jorge de la Vega Grajales Luis Pietrini Sheridan Lizza Velarde Torres Osvaldo Brondo Menchaca Raúl Alejandro Arauzo Romero	Head of Asset Management Head of Global Markets and Institutional Sales Head of Sólida Banorte Head of Investment Banking and Structured Finance Head of Treasury Services Head of Transactional Banking, Leasing and Factoring Head of Government Banking Head of Private Banking Executive Director of Wholesale Banking Head of Specialized Banking Services Head of Transactional Banking	alejandro.aguilar.ceballos@banorte.com alejandro.faesi@banorte.com alejandro.frigolet.vazquezvela@banorte.com arturo.monroy.ballesteros@banorte.com carlos.arciniega@banorte.com gerardo.zamora@banorte.com jorge.delavega@banorte.com luis.pietrini@banorte.com lizza.velarde@banorte.com osvaldo.brondo@banorte.com alejandro.arauzo@banorte.com	(55) 5004 - 1282 (55) 5268 - 1640 (55) 5268 - 1656 (55) 5004 - 5140 (81) 1103 - 4091 (81) 8173 - 9127 (55) 5004 - 5121 (55) 5249 - 6423 (55) 4433 - 4676 (55) 5004 - 1423 (55) 5261 - 4910